# Features:

2-1/4" Deep flush face frame with .080" aluminum panels in sizes up 48"H x 60"L

No exposed fasteners

Panel accepts copy on one or two sides.

Flush or 1/2" reveal

Can be used in conjunction with other sign systems

Mounting Options: Double Post Center Post Wall Flag Projection Mount

5 Year Warranty



Ideal Application:
Directional Signage
Parking Signage
Regulatory Signage

Secondary Site ID

# Exterior Architectural Signage

# **HED-225 DATA SHEET**



**HED-225**- Typical Example



- 1 Standard 2-1/4" square post
- 2 Post slot offers optional flush or 1/2" reveal
- 3 Injection molded post cap
- (4) Corner key
- 5 HED-225 top/bottom frame
- 6 2" Insulating polystyrene core
- 7 .080" Aluminum message panel
- 8 HED-225 mounting frame
- 9 Locking square with set screw

\*Signs include all components shown















**SIGN TOPS:** 





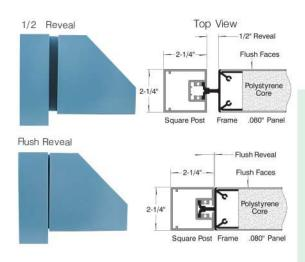




## Since 1928 HOWARD INDUSTRIES Architectural Signage Systems

Our extruded aluminum posts are engineered with a universal mounting channel that accepts our universal mounting extrusion found on all of our modular signage systems.

# Exterior Architectural Signage



#### Features & Benefits:

- Versatile Configurations
- Several Post Options
- Variety of Optional Tops
- Manufactured from High Quality 6063T5 Alloy Aluminum

WARRANTY

- Long Lasting Modular Design
- Adjustable Mounting Reveal
- No Exposed Fasteners
- Free Technical Drawings
- Quick, Same Day Quotes
- Polystyrene Core for Added Strength & Durability
- Standard 2 Week Lead Time
- Direct Burial, Base Plate Surface Mount, and Sleeve Mount Install Options
- Kit Form, Precut & Pre-Drilled without Panels Available

### 5 Year Warranty Information

Our product warranties display our employees' strong workmanship and commitment to customer satisfaction after initial purchase. Our warranties are limited to repair or replacement of original products/ services purchased.

## **Basic Colors**



Standard Black N 923SP





Pantone Cool Grey 10 Standard White N 202SP



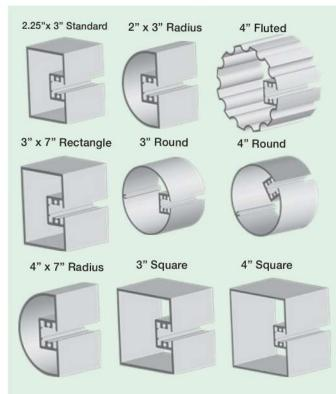
Pantone 7500 Cream Pantone 200 Red



Our Standard product finish offers a variety of colors using Grip-Gard developed specifically for application to metal signage components, which meets AAMA specifications 603. This extremely durable satin finish is highly resistant to weathering and corrosive environments.

Try our custom color matching technology using your color specifications through PMS or other manufacturer systems.

## **Available Post Options**





**Duranodic Bronze** 

Pantone Yellow



Pantone 3415



Pantone Reflex Blue



\*Custom colors also available



## **Post Cap Options**

















Acorn

Peak

Flat (Standards) -