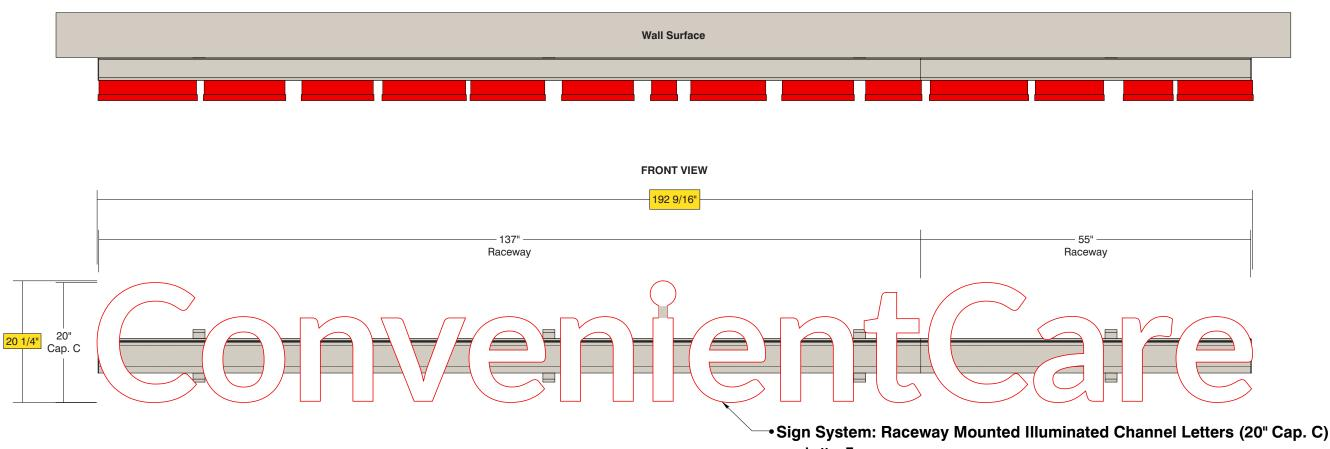
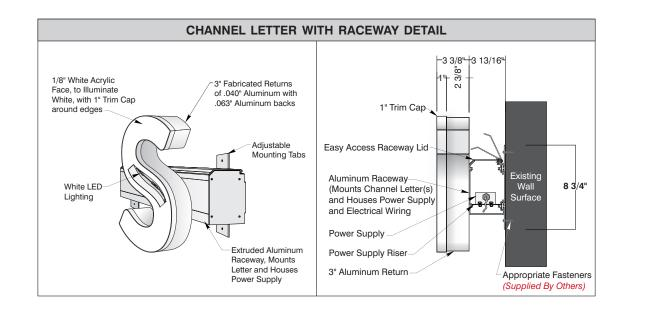
**TOP VIEW** 





- •Letter Face:
- •.125" White Acrylic Faces
- •1" Depth Trim Cap

## •Letter Returns and Letter Backs:

•0.040" Custom Fabricated Aluminum Returns: (D) 3 3/8" •Single .063" Aluminum Letter Back

## Paint:

• Dragon Red (SIGNM15024) - Trim Cap, Return, Letter Back

○ Gray/Tan (FLNA93998) - Raceway

## • Vinyl:

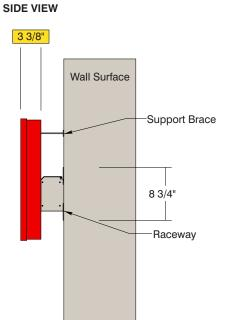
○ Inkjet Printed To Match Agreeable Gray (SW 7029) On White Opaque Vinyl - "i"

## •LED Illuminated/ Mounting

- Panel Mounted Pure White LED Modules
- •Power Supplies in UL-Rated Enclosed Raceway:
  - •Raceway Sections: (L) 137" and (L) 55"
  - •Raceway Mounting Tabs Qty: 8

Date	DWG FrontLit_ChannelLetter_RM	Scale:	1"=1'	Customer		Mounting	,,			Quote #		
XX.XX.XX						SF/DF	Single Face			Onland David		
Quantity	-			Location		Illuminated	NO	UL		Sales Rep.		
				Loouton		Voltage	N/A	Amp	N/A	Illustratory		
						ADA	No	Rev	<i>ı</i> . 0	Illustrator:		
Page				System	Illuminated Channel Letters	*Due to the ADA/ ANSI's wide interpretation and other factors that may			Deviewed Dev			
1 of 1					(Front Lit) Raceway Mounted	exist, we cannot affirm compliance in all situations and is hereby removed from responsibility regarding these issues.				Reviewed By:		





SINCE 1928 HOWARD INDUSTRIES Architectural Signage Systems
<ul> <li>6400 Howard Drive, Fairview PA 16415 • Toll Free 800.458.0591 •</li> <li>PA 814.833.7000 • Fax 814.838.0011 • www.howardindustries.com</li> </ul>
All concepts and designs represented by this drawing are the property of Howard Industries and may not be reproduced or used in any manner without written consent. @Copyright 2020 Howard Industries.