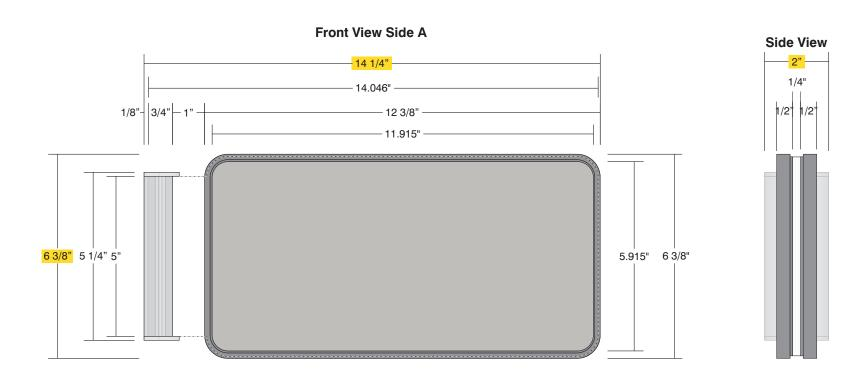
Y
1
1
1
2

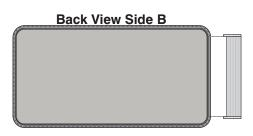
HIP Assembly			
QTY	Material/Color/Finish		H x W (in)
2	HIP-Grey, Radius	.50	6.375 x 12.375
2	Pearl Grey (321-306)	.0625	5.915 x 11.915
8	Pop Locks		.75 x .75
4	8-32 x .625 Pan Head screws with 8/32 Lock Nuts		8-32 x .625
	2 2 8	 2 HIP-Grey, Radius 2 Pearl Grey (321-306) 8 Pop Locks 	2 HIP-Grey, Radius .50 2 Pearl Grey (321-306) .0625 8 Pop Locks .0625



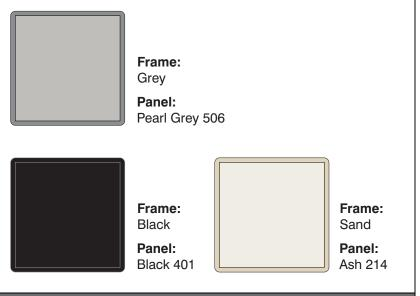
Top View

Date	DWG# XXXXXXXX	Scale:	1" = 3"	Customer	XXXXXXXXX	Mounting	Projection M	ount		Quote #	XXXX
XX						SF/DF	Double Face		Sales Rep.	XXXX	
Quantity				Location		Finish	Satin Finish			Illustrator	XXXX
X										ADA	No
Page				System	HIP-PR-R612	Illuminated	NO	UL	N/A	*Due to the ADA/ ANSI's wide interpretation and other factors that may exist, we cannot affirm compliance in all situations and is hereby removed from responsibility regarding these issues.	
1 of 1						Voltage	N/A	Amp	N/A		

Projection Mount Assembly		
Material/Color/Finish		H x W (in)
Clear Acrylic	.25	6.25 x 14.046
PPMB 5221		5
PPBS 5222		5
Silver 341-304	.1250	1.1 x 2.13



Standard HIP Color Combinations



Other panel colors available.